#### 1.6X0.8mm SMD CHIP LED LAMP

Part Number: APT1608QBC/D



**ATTENTION** OBSERVE PRECAUTIONS FOR HANDLING **ELECTROSTATIC** 

DISCHARGE SENSITIVE **DEVICES** 

#### **Features**

- 1.6mmX0.8mm SMT LED, 0.75mm THICKNESS.
- LOW POWER CONSUMPTION.
- WIDE VIEWING ANGLE.
- IDEAL FOR BACKLIGHT AND INDICATOR.
- VARIOUS COLORS AND LENS TYPES AVAILABLE.
- PACKAGE: 2000PCS / REEL .
- MOISTURE SENSITIVITY LEVEL: LEVEL 3.
- RoHS COMPLIANT.

#### Description

The Blue source color devices are made with AllnGaN on Sapphire Light Emitting Diode.

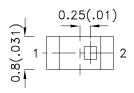
Blue

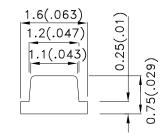
Static electricity and surge damage the LEDS.

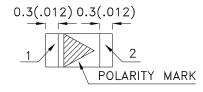
It is recommended to use a wrist band or anti-electrostatic glove when handling the LEDs.

All devices, equipment and machinery must be electrically grounded.

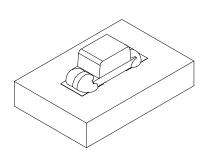
### **Package Dimensions**











- 1. All dimensions are in millimeters (inches).
- 2. Tolerance is  $\pm 0.1 (0.004")$  unless otherwise noted.
- 3. Specifications are subject to change without notice.4. The device has a single mounting surface. The device must be mounted according to the specifications.





SPEC NO: DSAD9944 **REV NO: V.4** DATE: JUN/05/2007 PAGE: 1 OF 5 APPROVED: WYNEC CHECKED: Allen Liu DRAWN: Y.L.LI ERP: 1203001713

#### **Selection Guide**

Part No.	No. Dice Lens Type		Iv (mcd) [2] @ 20mA		Viewing Angle [1]
				Тур.	201/2
APT1608QBC/D	Blue (AllnGaN)	WATER CLEAR	50	100	120°

- 1. 01/2 is the angle from optical centerline where the luminous intensity is 1/2 the optical centerline value. 2. Luminous intensity/ luminous Flux: +/-15%.

## Electrical / Optical Characteristics at TA=25°C

Symbol	Parameter	Device	Тур.	Max.	Units	Test Conditions
λpeak	Peak Wavelength	Blue	468		nm	IF=20mA
λD [1]	Dominant Wavelength	Blue	470		nm	IF=20mA
Δλ1/2	Spectral Line Half-width	Blue	25		nm	IF=20mA
С	Capacitance	Blue	100		pF	VF=0V;f=1MHz
VF [2]	Forward Voltage	Blue	3.3	4	V	IF=20mA
lR	Reverse Current	Blue		10	uA	VR=5V

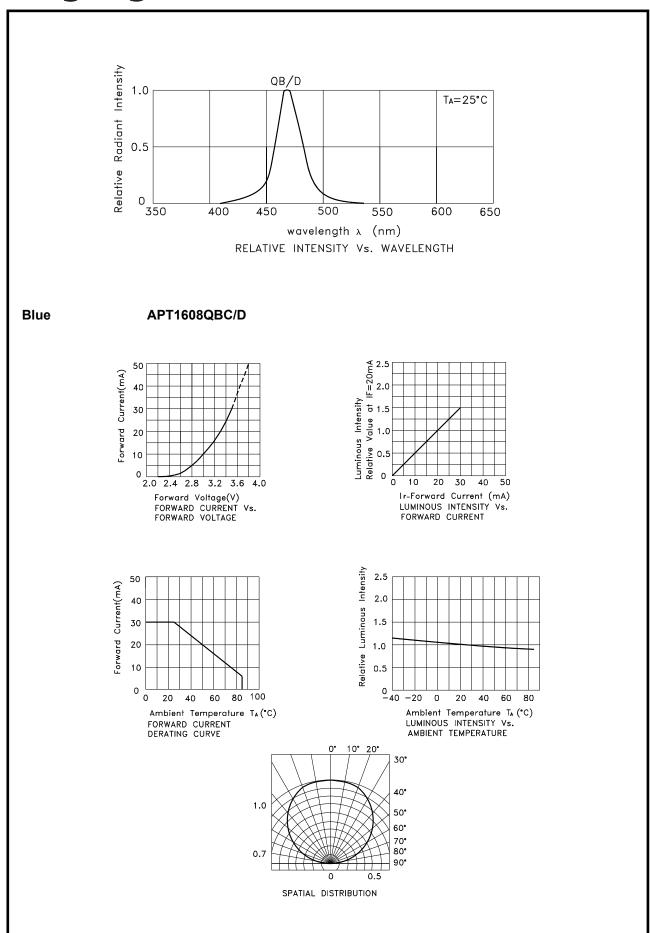
- 1.Wavelength: +/-1nm.
- 2. Forward Voltage: +/-0.1V.

## Absolute Maximum Ratings at TA=25°C

Parameter	Blue	Units		
Power dissipation	120	mW		
DC Forward Current	30	mA		
Peak Forward Current [1]	150	mA		
Reverse Voltage	5	V		
Operating Temperature	-40°C To +85°C			
Storage Temperature	-40°C To +85°C			

Note: 1. 1/10 Duty Cycle, 0.1ms Pulse Width.

SPEC NO: DSAD9944 **REV NO: V.4** DATE: JUN/05/2007 PAGE: 2 OF 5 APPROVED: WYNEC **CHECKED: Allen Liu** DRAWN: Y.L.LI ERP: 1203001713

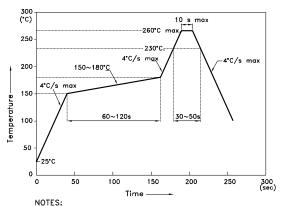


 SPEC NO: DSAD9944
 REV NO: V.4
 DATE: JUN/05/2007
 PAGE: 3 OF 5

 APPROVED: WYNEC
 CHECKED: Allen Liu
 DRAWN: Y.L.LI
 ERP: 1203001713

#### APT1608QBC/D

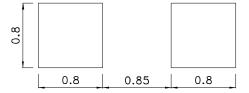
Reflow Soldering Profile For Lead-free SMT Process.



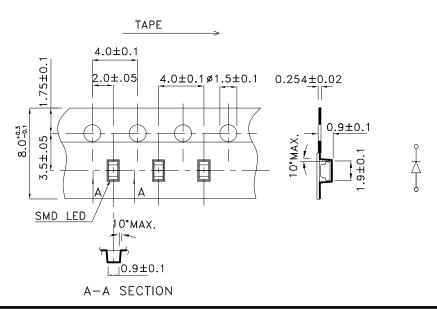
- NOTES:

  1.We recommend the reflow temperature 245°C(+/-5°C).The maximum soldering temperature should be limited to 260°C. 2.Don't cause stress to the epoxy resin while it is exposed to high temperature.
   3.Number of reflow process shall be 2 times or less.

**Recommended Soldering Pattern** (Units: mm; Tolerance: ± 0.1)



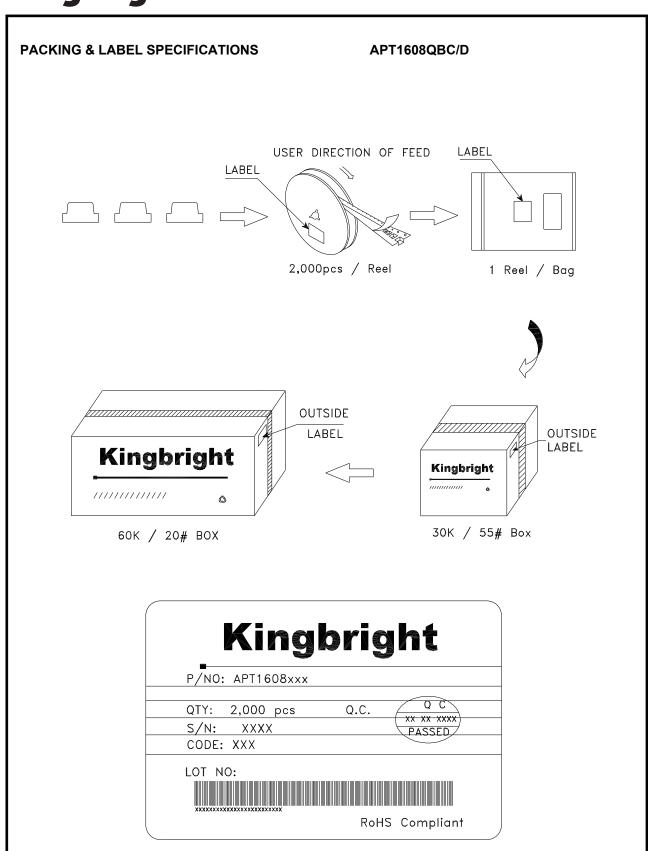
### **Tape Specifications** (Units: mm)



SPEC NO: DSAD9944 APPROVED: WYNEC

**REV NO: V.4 CHECKED: Allen Liu**  **DATE: JUN/05/2007** DRAWN: Y.L.LI

PAGE: 4 OF 5 ERP: 1203001713



SPEC NO: DSAD9944 APPROVED: WYNEC REV NO: V.4 CHECKED: Allen Liu DATE: JUN/05/2007 DRAWN: Y.L.LI PAGE: 5 OF 5 ERP: 1203001713